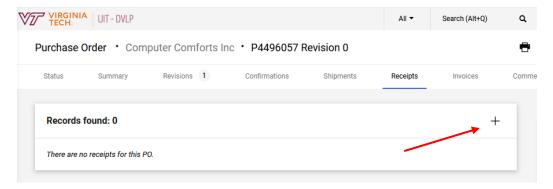
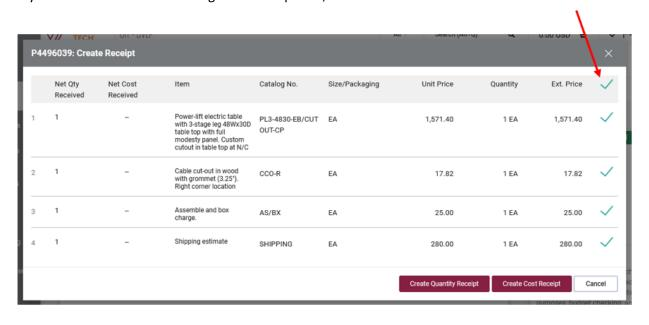
## Changes to the Receiving Process in HokieMart – Screenshots

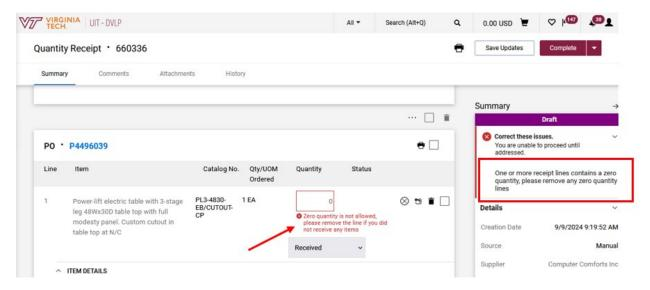
Initiate your quantity receipt.



Select only the items that need to be received, returned, or cancelled when initiating their receipts. If any items do not need a receiving action completed, users should uncheck the box next to it.



If any line items are present on a receipt but have a received quantity of zero, HokieMart will now display an error message that the receipt cannot be completed with a line item containing a quantity of zero.



Users should then simply delete zero quantity line items off of that receipt before completing, or change the quantities to reflect accurate receiving.

